BUGGY BANDS





Each Kit Includes

- 1 green paper strip
- 2 white paper ovals
- 2 pipe cleaners

Additional Materials

- Glue
- Black marker
- Masking tape






1. Fit the headband to your head. Use a small amount of glue to secure the strip. *(If needed, a piece of masking tape can be used to hold closed.)*




2. Draw a circle on each of the white ovals to create "eyes."




3. Using a small amount of glue, secure the two white oval eyes onto the headband.

BUGGY BANDS






4. 4. Once the glue is dry, secure your pipe cleaner antennae to the head-band by wrapping one side around the green paper.



5. Curl the ends for a fun shape.



6. Enjoy your Buggy Band!